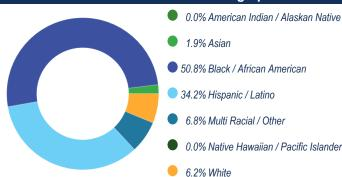


WARREN G. **HARDING** SCHOOL

2021-22 SCHOOL PROGRESS REPORT ON **EDUCATION AND EQUITY**

School Code | 7110 Sector | District Network | Network 8 Principal Name I Ms Mary Sanchez Address | 2000 Wakeling St Phone | 215-400-3990 Website | harding.philasd.org/ Report Type | Middle School Grades in Report | 6-8 Admissions Category | Neighborhood Turnaround Model | Academic Improvement Plan Receives HS Report I No Oct 1 Enrollment | 673

Student Enrollment and Demographics



810

Total Number of Students Served for 10+ Davs Over the Year

17.8%

% English Learners

29.9%

% Students with IEPs

85.9%

% Economically Disadvantaged

Student Attendance

27.8%

% Students Attending at Least 95% of Instructional Days

53.1%

% Students Attending at Least 90% of Instructional Days

Level 5

Score Level

Performance

At or Above Target in 0 out of 7 Eligible Metrics 0.0 %

Improvement

Insufficient Data for Score

Goal Performance (All Students)

GOAL 1 | PSSA ELA % of Students Proficient or Advanced (Grades 3-8)

Score: 22.2 %

-20.3 pts from 2021-2022 target

NOT MEETING

no data prior year

GOAL 2 | PSSA ELA % of Students Proficient or Advanced (Grade 3)

Ineligible by Report Type

GOAL 3 | PSSA Math % of Students Proficient or Advanced (Grades 3-8)

Score: 3.2 %

-25.5 pts from 2021-2022 target

NOT MEETING

no data prior year

Meeting Target Not Meeting Target American Indian / Alaskan Native

Insufficient Data for Score

Performance

Insufficient Data for Score

Improvement

Level

Asian

Insufficient Data for Score

Insufficient Data for Score

Black / African American

Insufficient Data for Score

Insufficient Data for Score

Hispanic / Latino

Insufficient Data for Score

Insufficient Data for Score

Multi Racial / Other

Insufficient Data for Score

Insufficient Data for Score

Native Hawaiian / Pacific Islander

Insufficient Data for Score

Insufficient Data for Score

White

Insufficient Data for Score

Insufficient Data for Score

English Learners

Insufficient Data for Score

Insufficient Data for Score

Students with IEPs

Insufficient Data for Score

Insufficient Data for Score

Economically Disadvantaged

Insufficient Data for Score

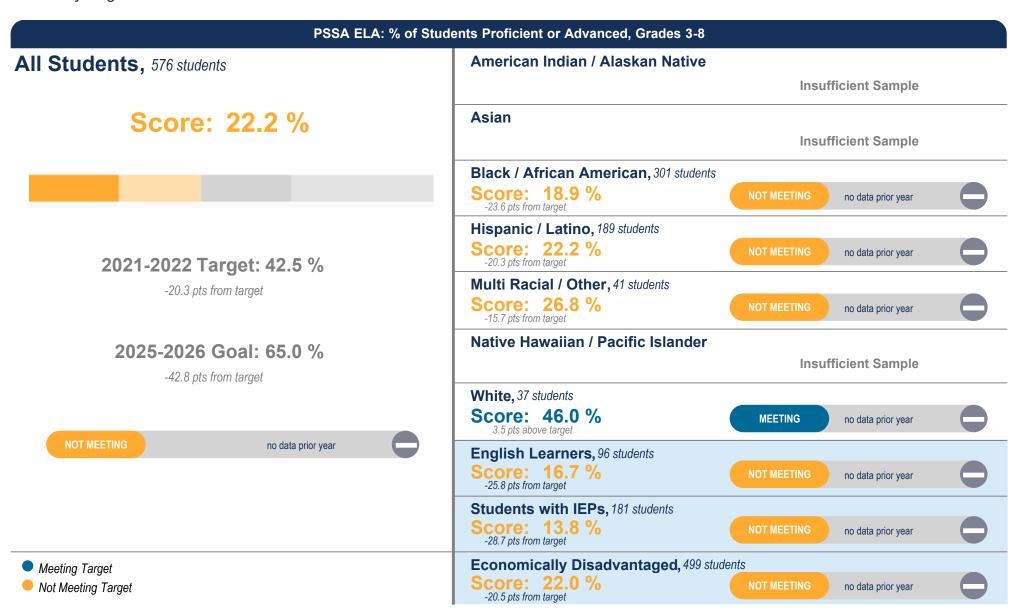
Insufficient Data for Score

Reading/ELA: Every Student Reads On or Above Grade Level

Goal 1 - Reading Grades 3-8

School Code | 7110 School Name | Warren G. Harding School

Goal 1: The percentage of students in grades 3-8 who are proficient on the state ELA assessment will grow from 35.7% in August 2019 to 65.0% by August 2026



Reading/ELA: Every Student Reads On or Above Grade Level

Goal 2 - Reading Grade 3

School Code | 7110 School Name | Warren G. Harding School

Goal 2: The percentage of 3rd grade students who are proficient on the state ELA assessment will grow from 32.5% in August 2019 to 62.0% by August 2026

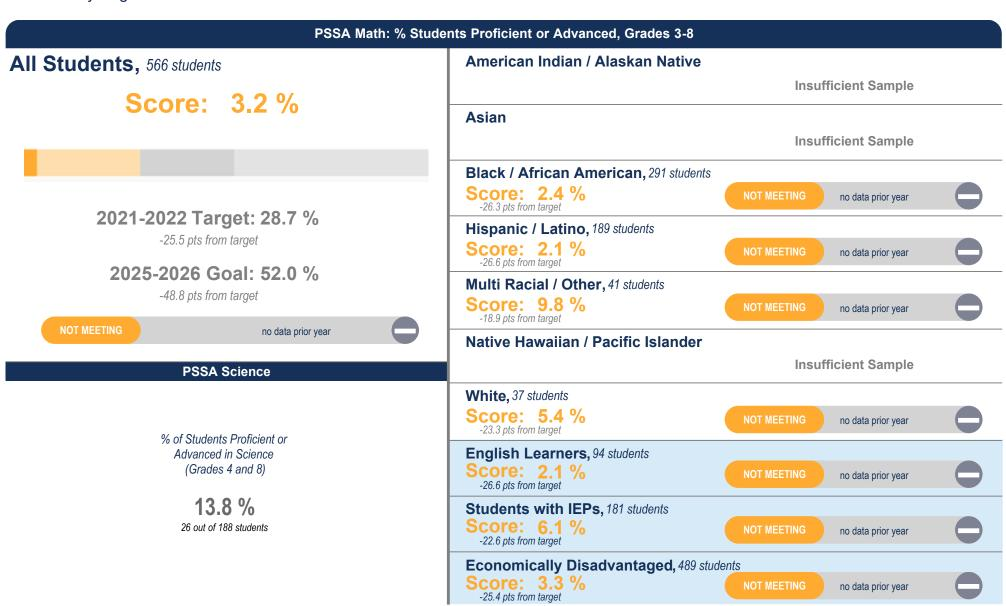
PSSA ELA: % of Students Proficient or Advanced, Grade 3				
All Students	American Indian / Alaskan Native			
	Ineligible by Report Type			
	Asian			
	Ineligible by Report Type			
	Black / African American			
Ineligible by Report Type	Ineligible by Report Type			
mengible by Report Type	Hispanic / Latino			
	Ineligible by Report Type			
	Multi Racial / Other			
	Ineligible by Report Type			
	Native Hawaiian / Pacific Islander			
	Ineligible by Report Type			
	White			
	Ineligible by Report Type			
	English Learners			
	Ineligible by Report Type			
	Students with IEPs			
	Ineligible by Report Type			
Meeting Target	Economically Disadvantaged			
Not Meeting Target Not Meeting Target	Ineligible by Report Type			

Math & Science: Every Student Performs On or Above Grade Level

Goal 3 - Math Grades 3-8

School Code | 7110 School Name | Warren G. Harding School

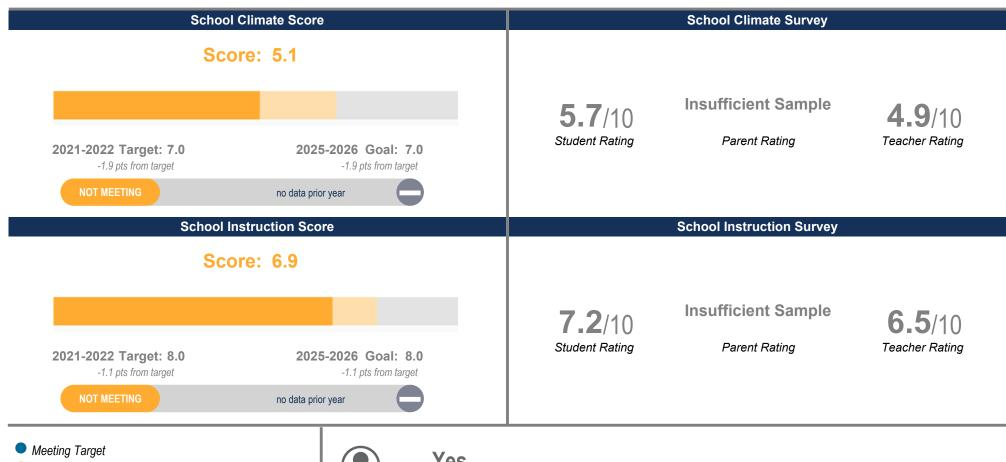
Goal 3: The percentage of students in grades 3-8 who are proficient on the state Math assessment will grow from 21.6% in August 2019 to 52.0% by August 2026



Guardrail 1 - Welcoming and Supportive Schools

School Code | 7110 School Name | Warren G. Harding School

Guardrail 1: Every school will be a safe, welcoming and healthy place where our students, staff and community want to be and learn each day. This means that our schools will be: 1) environmentally safe and clean; and 2) spaces with inclusive climates that provide students with access to robust social, emotional, and mental health supports.



Not Meeting Target



Yes

School Has at Least 2 Behavioral/Mental Health Support FTEs per 500 Students

Guardrail 1 - Welcoming and Supportive Schools

School Code | 7110 School Name | Warren G. Harding School

Guardrail 1: Every school will be a safe, welcoming and healthy place where our students, staff and community want to be and learn each day. This means that our schools will be: 1) environmentally safe and clean; and 2) spaces with inclusive climates that provide students with access to robust social, emotional, and mental health supports.

% of Students Attending at L	east 95% of Instructional Days	% of Students Attending		
tudents: 810 Students		Greater Than 95% of Instructional Days	27.8 %	
Score: 27.8 %		90-95% of Instructional Days	25.3 %	
		85-90% of Instructional Days	15.6 %	
2021-2022 Target: 52.9 % -25.1 pts from target	2025-2026 Goal: 60.0 % -32.2 pts from target	80-85% of Instructional Days	9.0 %	
NOT MEETING	no data prior year	Less than 80% of Instructional Days	22.4 %	
% of Students Attending at L	east 90% of Instructional Days	Additional Metr	ics	
Students: 810 Students Score: 53.1 %		50.9%	74.1%	
		% of Teachers Attending at Least 95% of Work Days (Cumulative)	Teacher Annual Retention	
2021-2022 Target: 82.3 %	2025-2026 Goal: 94.0 %	88.9%	11.1%	
-29.2 pts from target	-40.9 pts from target		% of Teachers Receiving a Distinguished MMS Rating	



Not Meeting Target

Guardrail 2 - Enriching and Well-rounded School Experiences

Guardrail 3 - Partnering with Parents / Family Members

School Code | 7110 School Name | Warren G. Harding School

Guardrail 2: Every student will have a well-rounded education with co-curricular opportunities, including arts and athletics, integrated into the school experience.

Guardrail 3: Every parent and guardian will be welcomed and encouraged to be partners in their child's school community.

% of Students Participating in Visual / Performing Arts **School Relationship Score** % of Students Participating in Visual / Performing Arts **Insufficient Sample** 97.4 % 570 out of 585 students **Additional Metrics** Yes School Has a SAC/Parent Advisory Group Yes School Has a SAC/Parent Advisory Group That Meets Regularly 5 Meeting Target Number of SAC/Parent Advisory Group Not Meeting Target Meetings

Guardrail 4 - Addressing Racist Practices

School Code | 7110 School Name | Warren G. Harding School

Guardrail 4: Our students' potential will not be limited by practices that perpetuate systemic racism and hinder student achievement.

	Suspension Disproportionality			% of Students Receiving Zero Out-of-School Suspensions		
	% of Enrollment (Total Enrollment)		% of Suspensions Given to Each Subgroup	All Students: 810		
All Students		(673)				
American Indian / Alaskan Native	0.0 %	(0)	0.0 %	80.7 %		
Asian	1.9 %	(13)	0.0 %			
Black / African American	50.8 %	(342)	75.1 %	ŭ .		026 Goal: 95.0 % 4.3 pts from target
Hispanic / Latino	34.2 %	(230)	16.9 %	NOT MEETING	no data pri	ior year
Multi Racial / Other	6.8 %	(46)	5.1 %	NOT MEETING	πο απα μπ	or year
Native Hawaiian / Pacific Islander	0.0 %	(0)	0.0 %	% of Students Qu	ıalified to Attend Criteria-E	Based High Schoo
White	6.2 %	(42)	2.9 %	All Students	Black / African American	Hispanic / Latino
English Learners	17.8 %	(120)	4.8 %	51.1 %	51.6 %	51.6 %
Students with IEPs	29.9 %	(201)	39.3 %			
Economically Disadvantaged	85.9 %	(578)	92.3 %	Meeting TargetNot Meeting Target		